

Annual Report on Complainant Satisfaction with services provided by the Police Ombudsman's Office, 2021/22

Published: June 2022

Contents

INTRODUCTION	3
OFFICIAL STATISTICS	3
RESULTS	4
COMPLAINANT'S PERCEPTIONS OF OMBUDSMAN STAFF	4
COMPLAINANT'S SATISFACTION/DISSATISFACTION WITH ASPECTS OF THE COMPLAINTS PROCESS	5
COMPLAINANT'S UNDERSTANDING AND ACCEPTANCE OF THE FINAL DECISION	6
COMPLAINT DEALT WITH INDEPENDENTLY	7
CONTACT THE OFFICE AGAIN	7
APPENDIX 1: RESULTS TABLES	8
TABLE 1: PERCEPTIONS OF OMBUDSMAN STAFF, 2021/22	8
TABLE 2: SATISFACTION / DISSATISFACTION WITH ASPECTS OF THE COMPLAINTS PROCESS, 2021/22	8
TABLE 3: FINAL DECISION, 2021/22	8
TABLE 4: DEALT WITH INDEPENDENTLY & USE THE OFFICE AGAIN, 2021/22	8
APPENDIX 2: ADDITIONAL INFORMATION	9
Data Use	9
Data quality	9
UNDERSTANDING THE STATISTICS	9
CHANGES TO THE SURVEY	10
CONVENTIONS	10
Covid-19 Impact	11
FURTHER INFORMATION	11
APPENDIX 3: QUESTIONNAIRE	12

Introduction

This statistical report presents the results from the 2021/22 'Complainant Satisfaction Survey' carried out by the Police Ombudsman's Office (the Office). The survey has been conducted in one form or another since 2001 and the results have been used by the Office to determine how complainants felt about the service they received and how they felt they were treated by the staff who dealt with their complaint.

The results in this report are based on the information supplied in the complainant satisfaction questionnaires that were issued to complainants whose complaints were closed during 2021/22.

During the year, the Information and Communication Unit issued 2,546 questionnaires and 312 were returned representing a 12% response rate. The return rate seen for this year is similar to the previous two years and ranged from 11% to 13%. Response rates however were upwards of 15% in earlier years so care should be taken when interpreting the overall trend results.

This year's data have been compared with the previous four years i.e. 2016/17 to 2020/21.Data for all years is available in the 'Accompanying Excel Spreadsheet 2021/22' which is published alongside this report in the statistics section of our <u>website</u>. The data for this year is also included in this report in the results tables in Appendix 1.

Official Statistics

This is an Official Statistics publication. Official Statistics are produced to high professional standards set out in the Code of Practice for Statistics. Compliance with the Code gives confidence that the statistics are of public value, are of high quality and that they can be trusted. They are also produced free from any political interference.

Results

Complainant's Perceptions of Ombudsman Staff

In 2021/22, 82% of respondents reported that they had spoken to a member of staff. Of these:

- Over three quarters felt they were treated with respect,
- Just over three fifths felt they were treated fairly,
- Less than three quarters thought staff were easy to understand and
- Three fifths felt staff were knowledgeable (Figure 1).

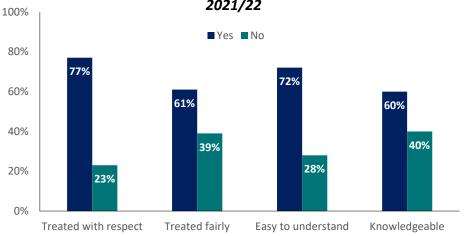


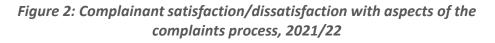
Figure 1: Complainant perception of Ombudsman staff, 2021/22

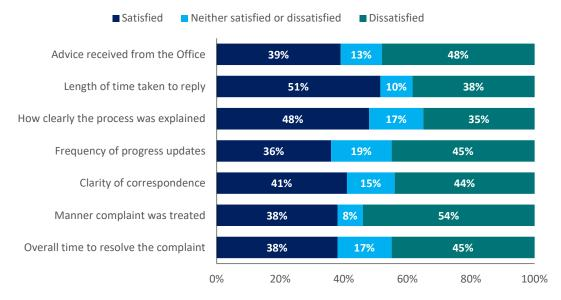
This year's survey results showed that complainant's perception of Ombudsman staff was similar to the results obtained for the 2019/20 and 2020/21 surveys. However perception levels in 2021/22 have decreased when compared with the earlier years.

From this point forward the results are based on all respondents and not just those who had spoken with a member of staff.

Complainant's satisfaction/dissatisfaction with aspects of the complaints process

During 2021/22, complainants were more satisfied with the length of time taken to reply after initially making their complaint, how clearly the process was explained to them and the clarity of our correspondence than they were for other aspects of the process. Complainants were more dissatisfied with the manner in which their complaint was treated, the advice they received from the Office, the overall time taken to resolve the complaint and the frequency of progress updates (Figure 2).



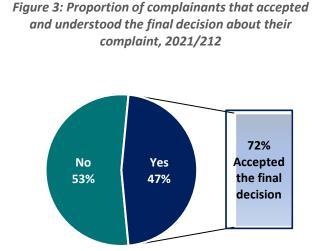


The results obtained from this year's survey show that complainants were more satisfied with all aspects of the complaints process this year when compared with last year. This increase could in part be due to the negative impact the Covid-19 pandemic had on the Office¹. Across the board however, results also show similar levels of satisfaction this year when compared with 2019/20 but lower levels of satisfaction when compared to all other years.

¹ See Appendix 2: Covid-19 Impact

Complainant's understanding and acceptance of the final decision

In 2021/22, just under half of complainants reported that they understood the reason the Office gave for reaching the final decision about their complaint. Of those who did understand the reason we gave, almost three quarters accepted this decision (Figure 3).



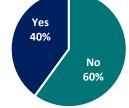
Results show that in 2021/22 complainants were more likely to understand the reason the Office gave for reaching the final decision about their complaint when compared with last year but less likely to understand when compared with the four years between 2015/16 to 2018/19.

Results also show that the proportion of complainants who accepted the final decision about their complaint has remained fairly consistent in six out of the last seven years and has ranged from 72% to 79%. The exception to this is 2020/21 when results showed that complainants were less likely to accept the decision.

Complaint dealt with independently

During 2021/22, four in ten complainants thought that the Office had dealt with their complaint independently (Figure 4).

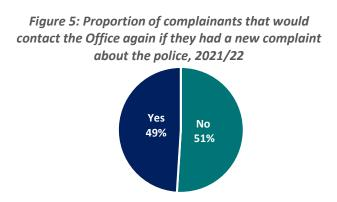




Results show that although the percentage of complainants that felt the Office dealt with their complaint independently has increased from last year but has decreased when compared with the four years between 2015/16 to 2018/19.

Contact the Office again

Almost half of complainants in 2021/22 reported that they would contact the Office again if they had a new complaint about the police (Figure 5).



Results show that the percentage of complainants that would contact the Office again if they had a new complaint about the police is similar this year when compared with the previous two years but has decreased when compared with earlier years.

Appendix 1: Results Tables

Perception	Yes	No	Number of respondents
Treated with respect	77%	23%	231
Treated fairly	61%	39%	213
Easy to understand	72%	28%	207
Knowledgeable	60%	40%	205

Table 1: Perceptions of Ombudsman staff, 2021/22²

Table 2: Satisfaction / dissatisfaction with aspects of the complaints process, 2021/22

		Neither satisfied or		
Aspect of the complaints process	Satisfied	dissatisfied	Dissatisfied	Number of respondents
Advice received from the Office	39%	13%	48%	301
Length of time to reply	51%	10%	38%	300
Clarity of explanation	48%	17%	35%	297
Frequency of updates	36%	19%	45%	293
Clarity of correspondence	41%	15%	44%	294
Manner of treatment of complaint	38%	8%	54%	299
Overall time to resolve complaint	38%	17%	45%	295

Table 3: Final decision, 2021/22

Final decision	Yes	No	Number of respondents
Understand the final decision	47%	53%	298
Accept the final decision*	72%	28%	138

* Of those who understood the reason the Office gave for reaching the final decision about the complaint

Table 4: Dealt with independently & use the Office again, 2021/22

Independent & Use again	Yes	No	Number of respondents
Dealt with independently	40%	60%	292
Use again	49%	51%	292

² Questions asked to complainants who reported they had spoken to a member of staff.

Appendix 2: Additional Information

Data Use

The results of this survey are used to monitor and evaluate the service provided to those who have made complaints to the Office and identify any issues that arise in a timely manner. The data may also be used to answer enquiries from members of the public, key stakeholders and any other departmental body.

Data quality

The survey forms are processed and posted out by the Information & Communication Unit following the closure of a complaint. The information that is detailed in the returned forms is entered into a dataset and stored electronically. Supervisors undertake a 10% data quality check to ensure the data has been recorded accurately. The data is considered to be of high quality however there is a possibility of a small number of errors arising from data input for example due to missing fields, inaccurate data recording due to human error etc. It is estimated that the level of error is so small as to have no impact on the quality of the statistical reporting.

Understanding the statistics

Questionnaires are normally issued to all complainants when their complaint has been closed. However, in some cases forms are not issued, for example when the complainant did not provide their address. Questionnaires are not issued in the following circumstances:

- Complaints that have been closed as 'duplicate' or 'repetitive'
- Complaints where it is known that the complainant has died
- When the investigation was a not a complaint from a member of the public (Section 55 referral, Call-Ins, notifications or a complaint made on or behalf of an organisation)
- Complaints that were dealt with by the History Directorate (complaints about the 'Troubles')
- When the complainant is under 18 years of age.

Sometimes a complainant will request to not be included in future surveys, whilst staff will try to encourage them to complete the survey, if they still do not wish to be included then no questionnaire will be sent.

Changes to the Survey

No amendments have been made to the questions during 2021/22.

During 2015/16, several changes were made to the survey to reflect the new service charter produced by the Office. New questions were added and some of the previous questions removed. Also during this year the Likert scale used for the 'satisfaction' question (Question 3) was reduced from five categories to three and from 2017/18 this reverted to five categories. Therefore, the reader should exercise caution when comparing trend information across this time period.

Conventions

Statistics provided in the tables may not add up to 100% due to the effect of rounding.

Statistical significance tests have been carried out on the results and any difference are only reported where they have been found to be statistically signification at the 5% (p<0.05) level of probability (two-tailed). This means that for any observed result that is found to be statistically significant one can be 95% confident that this has not happened by chance.

Figures may be subject to minor revisions and these will be notified in accordance with our revisions policy which can be accessed via the Police Ombudsman's website. Details of which can be found on the back page of this report.

The category of "Satisfied" in this report includes "Very Satisfied" and "Satisfied". The category of "Dissatisfied" includes "Very Dissatisfied" and "Dissatisfied".

Covid-19 Impact

Acting on government advice, the Office closed in mid-March 2020 to all but essential staff. This resulted in survey forms not being issued for February 2020 and March 2020 closures. Although the Information & Communication Unit issued all survey forms for last year, due to the restrictions on staff numbers in the Office, we were unable to issue reminders. Issuing reminders is an important way to increase response rates to a survey and as can be seen for last year, if not done, can negatively impact on response rates. In 2020/21, response rates were the lowest they have been in recent years.

It would have to be assumed that the amendments made to working practices during the pandemic had impacted on the processing of complaints. This in turn may have had an impact on the results obtained for last year's survey. For example, due to the limits imposed on staff numbers in the Office there may have been delays updating complainants or delays dealing with the complaints, which in turn may have impacted on complainant's perception of staff and aspects of service.

Further information

Information showing trends from 2006/07 (where applicable) are available in the accompanying excel spreadsheet. Results from surveys prior to 2006/07 can be found on the Office's website.

Appendix 3: Questionnaire

SATISFACTION FORM

IN CONFIDENCE

Please take this opportunity to tell us about the service you received

1. Did you speak to a member of staff?

- YES (please go to question 2)
- NO (please go to question 3)

2. If yes, (i.e. you did speak to a member of staff, did you think they:

Treated you with respect	Yes or No
Treated you fairly	Yes or No
Were easy to understand	Yes or No
Were knowledge	Yes or No

3. How satisfied or dissatisfied were you with each of the following aspects of service?

(Using the following answer categories on a Likert scale: very satisfied, satisfied, neither satisfied nor dissatisfied, dissatisfied or very dissatisfied)

The advice you received from the Office

The length of time we took to reply after you initially made your complaint

How clearly the process was explained to you

How often you were told about the progress of your complaint

The clarity of our correspondence

The manner in which we treated your complaint

The overall time taken to resolve your complaint

Thinking about the final closure letter you received:

4. Did you understand the reasons we gave for reaching our final decision about your complaint?

Yes or No

5. Did you accept why we reached this decision?

Yes or No

6. Do you think that we dealt with your complaint independently?

Yes or No

7. Would you contact us again if you had a new complaint about the police?

Yes or No

8. If you have any further comments about the service you received please detail them below.

THANK-YOU FOR COMPLETING THIS SURVEY FORM



Additional copies of this and other publications are available from:

Information and Communication Unit Police Ombudsman for Northern Ireland New Cathedral Buildings 11 Church Street Belfast BT1 1PG

Telephone: 028 9082 8634 Textphone: 028 9082 8756 Witness Appeal Line: 0800 0327 880 Email: <u>info@policeombudsman.org</u>

These publications and other information about the work of the Police Ombudsman for Northern Ireland are also available on the Internet at:

Website: http://www.policeombudsman.org